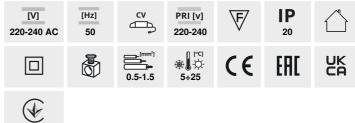


## POWELED

CV power supply unit





## POWELED P 12V 30W

|                    |       | SEC [v] |         |
|--------------------|-------|---------|---------|
| POWELED P 12V 30W  | 26810 | 12 DC   | 1-30    |
| POWELED P 12V 60W  | 26811 | 12 DC   | 1-60    |
| POWELED P 24V 30W  | 26815 | 24 DC   | 1-30    |
| POWELED P 24V 60W  | 26816 | 24 DC   | 1-60    |
| POWELED P 12V 100W | 28961 | 12 DC   | 1-100   |
| POWELED P 24V 100W | 28962 | 24 DC   | 1-100   |
| POWELED P 12V 150W | 28963 | 12 DC   | 75-150  |
| POWELED P 24V 150W | 28964 | 24 DC   | 75-150  |
| POWELED P 12V 200W | 28965 | 12 DC   | 120-200 |
| POWELED P 24V 200W | 28966 | 24 DC   | 120-200 |

Kanlux POWELED is an electronic constant-voltage power supply unit. It is used for powering LED belts such as LEDS P or LEDS B.

- The power supply unit is not designed to work without load.
- Material: plastic





## POWELED

CV power supply unit



POWELED P 12V 30W



POWELED P 12V 100W



POWELED P 12V 200W



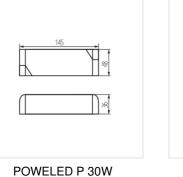
POWELED P 12V 60W

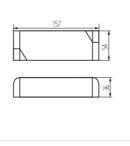


POWELED P 24V 100W

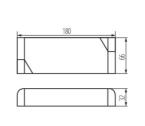


POWELED P 24V 200W





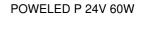
POWELED P 60W



POWELED P 100W

33

POWELED P 150W / POWELED P 200W





POWELED P 24V 150W













