

19066 DABA PRO 26W NW-SE-W

Ceiling-mounted LED light fitting

5905339190666























Kanlux DABA PRO are ceiling lamps for professional use. We can choose a version without a motion sensor (25W) and with a sensor (26W) and two housing colors - white and black. Kanlux DABA PRO means IP65 tightness and high resistance to weather conditions, as well as resistance to mechanical damage IK10 and additional protection of the luminaire against opening. Kanlux DABA PRO plafonds can be combined with each other on the MASTER → SLAVE principle, i.e. the first (first and last) luminaire with a sensor controls the series of luminaires. The high quality of Kanlux DABA PRO ceiling fixtures is confirmed by a 5-year warranty.

GENERAL DATA:

Colour: white

Place of assembly: wall mounted, ceiling mounted

Place of application: Indoors and outdoors

Minimum distance from the illuminated object: 0,5m Possibility of fixture-loop-through connection: yes

Compatible with a dimmer: no

Wykrywanie ruchu: yes Height [mm]: 85 Diameter [mm]: 300 Sensitivity regulation: yes

Mercury content: no

Integrated LED light source: yes

TECHNICAL DATA:

Rated voltage [V]: 220-240 AC Rated frequency [Hz]: 50 Maximum power [W]: 26

Class of protection against electric shock: ||

Lampshade material: PC **Diode type**: LED SMD

Luminous flux of the light fitting [lm]: 2800

Useful luminous flux of the light source Φ use [lm]: 3600 Useful luminous flux of the light source Φ use [lm]: in

sphere (360°)

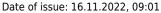
Colour temperature: white

Correlated colour temperature [K]: 4000 Colour consistency in McAdam ellipses: ≤6

Colour rendering index: 80 Service life [h]: 50000

Luminous-flux-retention factor at the end of rated

service life: L80B10









19066 DABA PRO 26W NW-SE-W

Ceiling-mounted LED light fitting





Number of on/off cycles: ≥25000

Lighting angle [°]: 115

Luminous efficiency of the lamp [lm/W]: 108

Ambient temperature range to which the product can be

exposed: -20÷40

Enclosure material: plastic Sensor type: microwave

Connection type: Self-clamping block

Range of sections of wires used [mm²]: 0,75-2,5 Sensor-operation time [second-minute]: 5-15

Lamp-heating time [s]: ≤ 1 Lamp-ignition time [s]: ≤ 0.5

Sensor-operation frequency [MHz]: 5800

sensor working angle [°]: 360

Illumination-level setpoint by which the sensor detects

movement [lx]: off/50/10/2

IK class: 10 IP class: 65

Sensor range[m]: max 12

LOGISTIC DATA:

Packaging method: 5

Number of units in the secondary packaging: 1

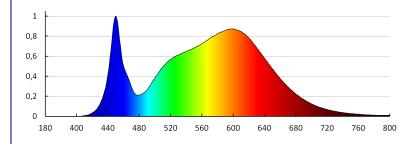
Number of units in the packaging: 5

Net unit weight [g]: 880 Grammage [g]: 1276

Length of a unit pack [cm]: 32
Width of a unit pack [cm]: 11
Height of a unit pack [cm]: 32.5
Weight of a cardboard box [kg]: 6.38
Width of a cardboard box [cm]: 34
Height of a cardboard box [cm]: 34
Length of a cardboard box [cm]: 57.5
Volume of a cardboard box [m³]: 0.06647

ADDITIONAL INFORMATION:

• 5 years Warranty under the terms of the warranty statement, available on our website

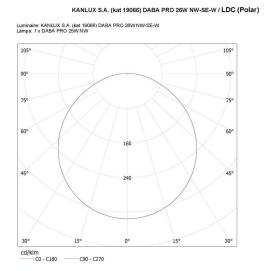






19066 DABA PRO 26W NW-SE-W

Ceiling-mounted LED light fitting



We reserve the right to make technical changes. The data contained in this material are not legally binding. Photometry: the results obtained from testing were from a specific sample.

