

29209 JASMIN B-W

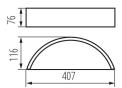
Wall-mounted light fitting

5905339292094











The Kanlux JASMIN wall lamps are carefully made, wooden holders which enable an arrangement of rooms in an interesting manner. The effective casing combined with satin glass which ensures even dispersal of light will give a unique character to each interior.

GENERAL DATA:

Colour: black

Place of assembly: wall mounted Place of application: Indoors

Minimum distance from the illuminated object: 0,5m The product is not suitable to be covered with a heat-

insulating material: yes

Fixture lighting direction: up and down

Length [mm]: 407 Width [mm]: 116 Height [mm]: 76

TECHNICAL DATA:

Rated voltage [V]: 220-240 AC Rated frequency [Hz]: 50 Maximum power [W]: max 20

Class of protection against electric shock: |

Lampshade material: glass Light source: GLS/CFL/LED Light source included: no

Cap: E27

Ambient temperature range to which the product can be

exposed: 5÷25

Enclosure material: Wood **Connection type**: Terminal block

Range of sections of wires used [mm²]: $1 \div 1,5$

IP class: 20

LOGISTIC DATA:

Packaging method: 1

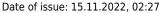
Number of units in the secondary packaging: 1

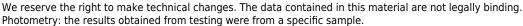
Number of units in the packaging: 1

Net unit weight [g]: 1050 Grammage [g]: 1230

Length of a unit pack [cm]: 43
Width of a unit pack [cm]: 17.5
Height of a unit pack [cm]: 8.5
Weight of a cardboard box [kg]: 1.23

Width of a cardboard box [cm]: 17.5







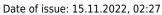


29209 JASMIN B-W

Wall-mounted light fitting

Height of a cardboard box [cm]: 8.5 Length of a cardboard box [cm]: 43

Volume of a cardboard box [m³]: 0.006396



We reserve the right to make technical changes. The data contained in this material are not legally binding. Photometry: the results obtained from testing were from a specific sample.

