

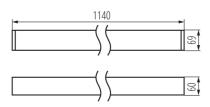
34058 AL-MM-NW-MPR-S-NT

Linear LED luminaire 5905339340580









CE ERI LA

Colour: silver Place of assembly: ceiling mounted Place of application: Indoors Minimum distance from the illuminated object: 0,5m Compatible with a dimmer: no Fixture lighting direction: down Length [mm]: 1140 Width [mm]: 60 Height [mm]: 69 Integrated LED light source: yes Version for connection in line [initial element] LF: 34544 Version for connection in line [central element] LM: 34688 Version for connection in line [final element] LL: 34832 Wersja do łączenia w linie [kształtka] LTX1 : 35043 Wersja do łączenia w linie [kształtka] LTX1C : 35067 Wersja do łączenia w linie [kształtka] LTX2C : 35091 Wersja do łaczenia w linie [kształtka] LTX1E : 35205 Wersja do łączenia w linie [kształtka] L : 35025 Wersja do łączenia w linie [kształtka] T : 35022 Wersja do łączenia w linie [kształtka] X : 35019

TECHNICAL DATA:

Rated voltage [V]: 220-240 AC Rated frequency [Hz]: 50 Maximum power [W]: 29 Class of protection against electric shock : | Lampshade material: plastic Diode type: LED SMD Luminous flux [lm]: 3600 Colour temperature: white Correlated colour temperature [K]: 4000 Colour consistency in McAdam ellipses : ≤3 Colour rendering index: 80 Service life [h]: 50000 Luminous-flux-retention factor at the end of rated service life : L90B10 Number of on/off cycles: ≥30000 Lighting angle [°]: X75/Y90 Luminous efficiency of the lamp [lm/W]: 124 Ambient temperature range to which the product can be exposed: 5+25 Shade type: microprismatic

Date of issue: 01.03.2023, 16:31

We reserve the right to make technical changes. The data contained in this material are not legally binding. Photometry: the results obtained from testing were from a specific sample.

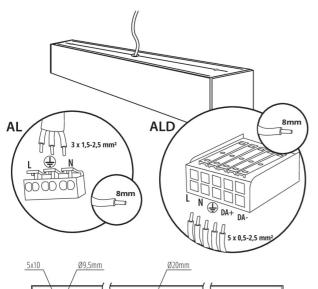


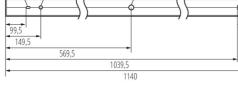
Kanlux

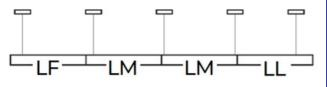
34058 AL-MM-NW-MPR-S-NT

Linear LED luminaire









Enclosure material: aluminum alloy Connection type: Self-clamping block Range of sections of wires used [mm²]: 1,5÷2,5 Lamp-heating time [s]: ≤1 Lamp-ignition time [s]: ≤0,5 IP class: 20

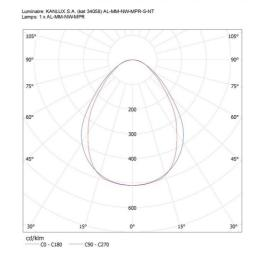
LOGISTIC DATA:

Unit of measurement: unit Packaging method: 1 Number of units in the secondary packaging: 1 Number of units in the packaging: 1 Net unit weight [g]: 2050 Grammage [g]: 2400 Length of a unit pack [cm]: 136 Width of a unit pack [cm]: 11 Height of a unit pack [cm]: 2.4 Width of a cardboard box [kg]: 2.4 Width of a cardboard box [cm]: 11 Height of a cardboard box [cm]: 11 Height of a cardboard box [cm]: 7 Length of a cardboard box [cm]: 136 Volume of a cardboard box [cm]: 136

ADDITIONAL INFORMATION:

• 5 years Warranty under the terms of the warranty statement, available on our website

KANLUX S.A. (kat 34058) AL-MM-NW-MPR-S-NT / LDC (Polar)



Date of issue: 01.03.2023, 16:31

We reserve the right to make technical changes. The data contained in this material are not legally binding. Photometry: the results obtained from testing were from a specific sample.

00 0





34058 AL-MM-NW-MPR-S-NT

Linear LED luminaire

ACCESSORIES		
32540	ALIN CORD 1F-W	Power supply terminal for ALIN luminaires and tracks, 1-phase, white, 150 cm
32541	ALIN CORD 1F-B	Power supply terminal for ALIN luminaires and tracks, 1-phase, black, 150 cm
32542	ALIN CORD 1F-SR	Power supply terminal for ALIN luminaires and tracks, 1-phase, silver 150 cm
07871	ROPE-NT 150 SINGLE	ROPE-NT 150 SINGLE steel rope (single) for suspending fittings, 2 pcs. in a set
29557	ALIN NT GRIP	Wall bracket for the ALIN luminaire, 2 pcs included
25979	KLOSZ MPR AL 23W/33W	MPR shade for fitting ALIN, MPR SHADE AL 23W/33W, (25979)

